

### The Human Development Index (HDI)

- Is a composite measure of human development
- First introduced by the United Nations Development Programme (UNDP) in 1990.
- The HDI takes into account three basic dimensions of human development:
  - a long and healthy life (life expectancy at birth)
  - Access to education (years of schooling), and
  - Decent standard of living (gross Income per capita).



The Human Development Index (HDI)

Good Education

Good Income

Good Health

for all Population across the Globe



## 24x7 Education @ DewSoft Sensible and Practical













#### Soft Skills

To Prepare you to Understand Communicate, Negotiate more Effectively

#### Technology Skills

To Understand
Computers and
Technology and
use it to
manage &
optimize your
Time Effectively

#### English Language Learning

To Learn and
Use the
Language to
Grow around
the World

#### Professional Courses

To Reach and Exceed your Career goals, whatever they may be

#### Testing Centre

To Test and Improve Your Knowledge and Brain Activity

#### **Resource Centre**

Your access to General Contracts, Laws, Test papers, e-Books, Stories, Activities, Ideas for All Round Development

## Health @ DewSoft

#### 03 Times Nutrition through DewVital











#### Brain Dev.

**Fulfils Special** Demands of the Growing Body and Development of Brain from 2-16 years

Builds Immunity, Energy, Stamina and Enhanced Awareness for 02-85 years

Builds Immunity, **Energy** and Stamina for Pregnant Women and **New Mothers** 

Assists in Tissue Repair, Body Healing, faster recovery for patients

Assists in Building Muscle, and increasing Stamina for training Athletes and Sports person

#### Complete Nutrition food supplements





100% Vegetarian

#### Best Income Only @ DewSoft

Learn

Referral Leading to Income

Direct Refer

Direct Refer

They Refer

They Refer

You

They Refer

Grow



Practice

Your Own
eCommerce Business

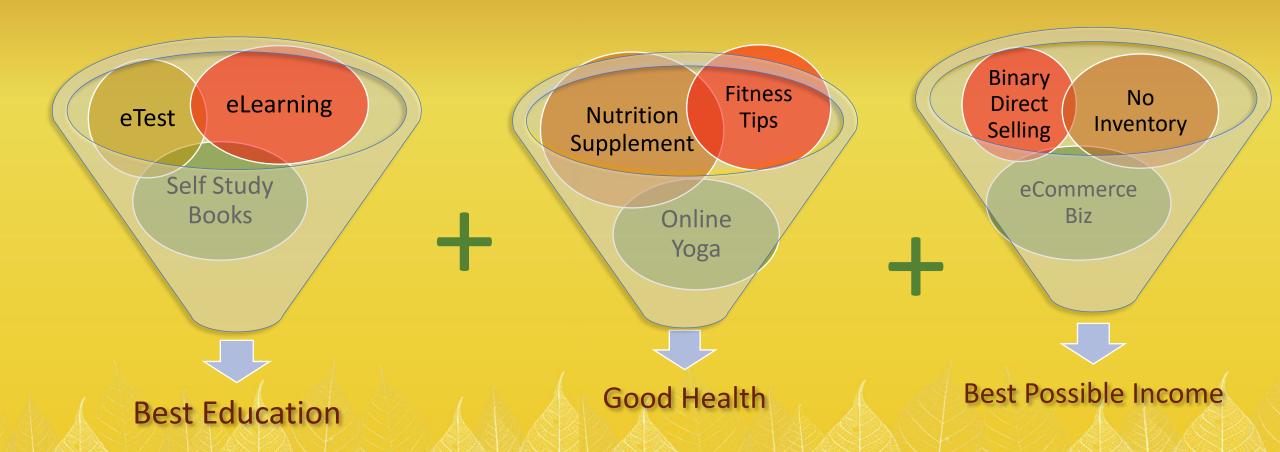
Company

You

Consumer

Teach

## What makes DewSoft So Powerful? It is the Winning Combination of



© Copyright 2023 DewSoft. All Rights Reserved

- 1. Set Clear Goals and Expectations: It is essential to set clear and achievable goals for your team, and communicate them effectively.
- 2. Foster Open Communication: Encourage your team members to communicate openly and frequently.
- **3. Lead by Example:** Be a positive role model for your team. Show them the behavior and attitude that you expect from them.
- **4. Empower your Team:** Give your team members the autonomy and freedom to make decisions and take ownership of their work.
- 5. Build Trust: Establish trust and mutual respect with your team. 90pf0
- **6. Recognize and Reward Success:** Acknowledge and celebrate the successes of your team.
- 7. Continuously Learn and Grow: Be open to learning new things and growing as a leader. Seek feedback from your team and be willing to make changes and adapt to new situations.

#### For the Leader



## For the Team Member

- 1. Prepare Yourself: Know your Product, and Industry
- 2. Communicate Effectively: Listen actively and share your thoughts and ideas clearly and concisely.
- 3. Be Reliable: Be dependable and reliable. Follow through on your commitments and be punctual.
- **4. Respect Others:** Respect the opinions, ideas, and contributions of your team members.
- **5. Collaborate:** Work collaboratively with your team members. Be willing to compromise and find solutions that work for everyone.
- **6. Be Proactive:** Take initiative and be proactive. Look for ways to help the team achieve its goals.
- **7. Build Trust:** Build trust with your team members. Be honest, transparent, and respectful.
- **8. Maintain a Positive Attitude:** Be optimistic, supportive, and encouraging.
- 9. Embrace Feedback: Be open to feedback and constructive criticism. Use feedback to improve your skills and contribute more effectively to the team.

  © Copyright 2023 DewSoft. All Rights Reserved.



## Be Customer Focussed

- 1. Identify the Needs of the Customer: Married, Children, Education, Monthly Household Income, Friends, Social Recognition, Annual Holidays, Health, Diseases etc.
- 2. Gather Information: Collect all relevant information and data related his Needs of Education, Health, Energy, Stamina, which can be aided by Nutrition, Increase in Income or Time.
- 3. Propose a Customized Solution: Determine the essential need. This will help you propose a more effective customized solution using DewSoft Product
- **4. Showcase the Product:** Use the Testing Centre to test the knowledge of Children in Household, Talk about DewVital, and its long term benefits.
- **5. Discuss the Business Later:** Promote the product, the Business will fall through.
- **6. Effective Closing:** Finalize the chosen Package, and Register the Prospect Online. Clearly outline the steps that need to be taken to utilize the product most effectively
- 7. Follow Up: If not closed on the first pitches, ask the prospect, what is stopping him to take a decision to improve his situation.
- 8. Follow Up to Take Referrals: and add to your list.



#### Dispute Resolution

- 1. **Define the Problem:** Start by identifying the issue or problem that needs to be resolved. Clearly define the problem and gather all the necessary information.
- 2. **Gather Information:** Collect all relevant information and data related to the situation. This includes speaking with all parties involved and reviewing any relevant documents or evidence.
- **3. Identify the Root Cause:** Determine the underlying cause of the problem. This will help you develop a more effective solution.
- **4. Brainstorm Potential Solutions:** Once you have identified the root cause, brainstorm potential solutions to the problem. Encourage input and feedback from all parties involved.
- **5. Evaluate the Solutions:** Evaluate the potential solutions based on their feasibility, effectiveness, and potential impact. Choose the solution that best addresses the root cause and achieves the desired outcome.
- **6. Implement the Solution:** Implement the chosen solution, and communicate the decision to all parties involved. Clearly outline the steps that need to be taken to implement the solution.
- 7. Monitor and Evaluate: Monitor the situation to ensure that the solution is effective and the problem does not recur.

  Evaluate the effectiveness of the solution and make any necessary adjustments.

## Preparing for Opportunity: Learn The Perfect Balance

Intelligence Quotient (IQ) Emotional Quotient (EQ)

You

Social Quotient (SQ)

Adversity
Quotient (AQ)





User Time: Wed Mar 22 2023 09:34:37 GMT+0530 (India Standard Time)

#### Incremental Learning Test Center


































Largest CBSE Chapter Based Q & As 20,000 plus Questions

For CBSE Class 9

For CBSE Class 10

For CBSE Class 11


For CBSE Class 12



At your finger tips 24x 7, Arranged Chapter wise for your Convenience

#### More Health and Taste through DewVital in 2023









# Let's DewVitalize

Make Ourselves
Truly Healthy..
Wealthy.. and Wise

